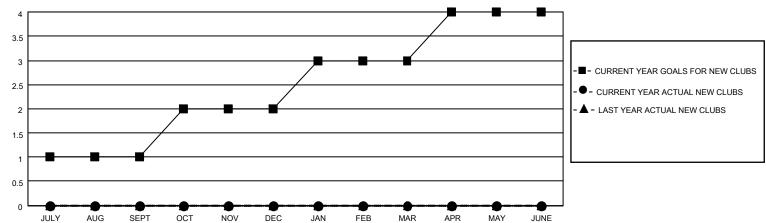
## MONTHLY MEMBERSHIP PROGRESS REPORT

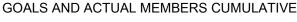
## **LOCATION COLORADO**

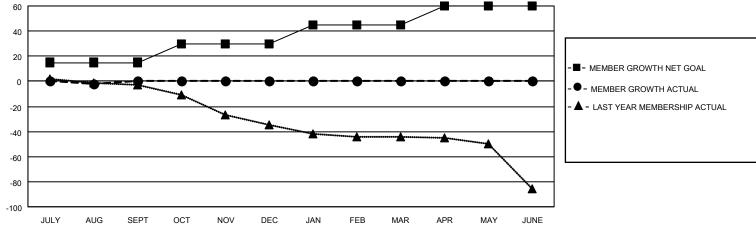
## District 6 NE

Clubs RESULTS FOR 2021-2022				Members  RESULTS FOR 2021-2022			
JULY/AUG/SEPT	1	0	5	JULY/AUG/SEPT	15	10	10
OCT/NOV/DEC	1	0	0	OCT/NOV/DEC	15	0	0
JAN/FEB/MAR	1	0	0	JAN/FEB/MAR	15	0	0
APR/MAY/JUNE	1	0	0	APR/MAY/JUNE	15	0	0

## GOALS AND ACTUAL NEW CLUBS CUMULATIVE







DROPPED CLUBS: 5		4 CLUBS OF 41 ADDED 1 OR MORE NEW MEMBERS	GENDER DISTRIBUTION		
		MORE NEW MEMBERS	MALE 544 (64.53%)		
			FEMALE	299 (35.47%)	
DROPPED MEMBERS			NON BINARY	0 (0.00%)	
			PREFER NOT TO ANSWER	0 (0.00%)	
DECEASED	1				
CLUB CANCELLED	0	CLICK HERE FOR CUMULATIVE	TOTAL FAMILY UNIT MEMBERS 212		
OTHER	9	MEMBERSHIP DATA			
TOTAL	10		FAMILY MEMBERS PAYING HAI	F DUES 111	

Results as of: 8/31/2021